


SUMMER – BREAK

Back and Forth by Lenore Hetrick

Think of the thousands of girls and boys Who left their playthings and all their toys. They came to school and learned to read, Knowing in that way they would succeed. And now think of the thousands of girls and boys Going back to their playthings and their toys. Happy as happy can be are they! Happy because it's summer vacation today.





Dear Parents,

The much awaited summer break is around. It is time when children can relax and enjoy thoselittle pleasures of childhood.

The school will reopen on July, **2024** To ensure that the children have a constructive holiday, some activity based holidayprojects have been designed.

These projects can easily be done by thechildren following '*Learning by Doing'* approach.

Parents are requested to guide and assist only when required.

We hope these projects will provide an enjoyable learning experience for our little ones.



BUILDING CHILD-PARENT RELATIONSHIP

- **Be a buddy** Play indoor and outdoor games within your house premises, like on terrace with your child e.g. Ludo, carom, cricket etc. Give platform to the children to stay away from gadgets.
- Show family albums to the children, get them connected to family roots and memories.
- Talking time- Everyday spend some time with your children listening to their thoughts, take their opinions, views on various topics. Give them freedom in making decisions.
 E.g.
 - > Menu for the breakfast.

66666666

- > Getting ready for the day.
- > Selecting books for their reading corner etc.

Family time-

- Encourage children to spend quality time with their grandparents to strengthen the emotiona bond.
- Let's watch together- Enjoy happy T.V hours with your children. Watch constructive, meaningful and educational channels, movies and programs. Suggested T.V programs and movies: Ramayana,Krishna, Noddy, Ice age, kung-fu panda, Oswald,etc.

Dear Parents

Kindly help your ward to complete the following mentioned work of My English Book & English fair notebook which have been completed till May.

My English Book: Page No. 2 to 21

Integrated Activity Book: Page No. 1 to 15, 19-21

English Practice Notebook: Do 5 'a' sound words daily.

Rhymes:- Sounds of animals (Page 12), Clouds (Page 20), Vegetables (Page 33)

Hindi

बाल माधुरी– पृष्ठ संख्या 26 से 47

शब्द अभ्यास – **पृष्ठ संख्या** 15 से 30

हिन्दी की कॉपी- दो ,तीन अक्षर का जोड़ व् वाक्य बनाओ ।(10 पृष्ठ)

कविता :- छोटे बच्चे (पृष्ठ संख्या 4), चिड़िया (पृष्ठ संख्या 14), हवा (पृष्ठ संख्या 22), मेरा परिवार (पृष्ठ संख्या 38)

Mathematics

Kindergarten Mathematics: Page no.1 to 32

Maths notebook: Do counting (1-150), Back Counting (50 to 1)

EVS

Integrated Activity Book: Page no. 1 to 9


Activity-: Make 6 flash cards of "a & e" vowel sound and sense organs.

ARTS


Do Page no. 1 to 10 in colouring book

Activity-: Prepare a chart on Fruits & Vegetables.

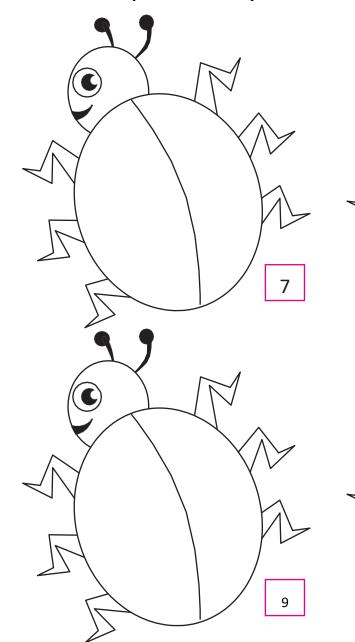
Tick the box which has more objects/ quantity and cross the box which has less objects/ quantity.














C 1 5

Draw number of spots on the lady bird to match with the number.

Draw a line from picture on left to the matching picture on right.









Hindi Worksheet										
		तीन	T 3	मक्षर	वाले	' शब्द	द्दों क	अभ	यास व	<u>ज्रे।</u>
अ	+	क्ष	+	र	=					
क	+	ਸ	+	ल	=					
ਸ	+	ट	+	र	=					
स	+	म	+	य	=					
अ	+	ਸ	+	र	=					
स	+	र	+	ਕ	=					
न	+	म	+	क	=					
ख	+	ब	+	र	=					
ल	+	ह	+	र	=					
प	+	व	+	न	=					
60	ų.									

General Conversation Questions

Q1. What is your name?

- Q2. In which school do you study?
- Q3. In which class do you study?
- Q4. What is your father's name?
- Q5. What is your mother's name?
- Q6. Who is your class teacher?
- Q7. What do you do with your nose?
- Q8. What do you do with your tongue?